

HAND PAINTED LEATHER ORDER FORM - CHAIR

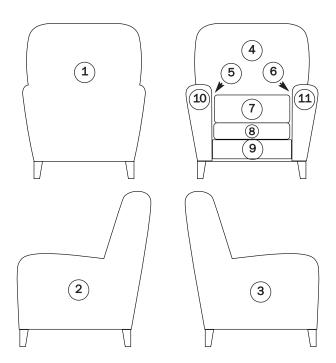
Please print this form and fax to: 828-495-3021 Or email to: service@hancockandmoore.com

Place or draw any notes on this page. Some furniture designs vary, so use the key to aid

in your description.

Please contact Hancock & Moore with any special order questions.

- 1 Outside Back
- (2) Right Facing Outside Arm
- (3) Left Facing Outside Arm
- (4) Inside Back
- (5) Left Facing Inside Arm
- 6 Right Facing Inside Arm
- 7 Cushion
- 8 Seat
- 9 Front Border
- (10) Left Facing Arm Panel
- (11) Right Facing Arm Panel



Order Form

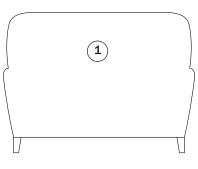
PARTS TERMINOLOGY (EXAMPLE)	IMAGES TO BE PAINTED (EXAMPLE)	IMAGE NUMBER (EXAMPLE)
① Outside Back	Parisian Stroll	PS-1
PARTS TERMINOLOGY	IMAGES TO BE PAINTED	IMAGE NUMBER
1 Outside Back		
2 Right Facing Outside Arm		
3 Left Facing Outside Arm		
4 Inside Back		
5 Left Facing Inside Arm		
6 Right Facing Inside Arm		
7 Cushion		
8 Seat		
9 Front Border		
10 Left Facing Arm Panel		
(11) Right Facing Arm Panel		

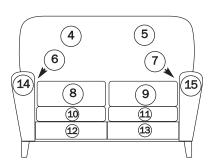
HANCOCK & MOORE

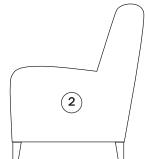
HAND PAINTED LEATHER ORDER FORM - LOVESEAT


Please print this form and fax to: 828-495-3021 Or email to: service@hancockandmoore.com

- 1 Outside Back
- (2) Right Facing Outside Arm
- (3) Left Facing Outside Arm
- (4) Left Facing Inside Back
- (5) Right Facing Inside Back
- (6) Left Facing Inside Arm
- (7) Right Facing Inside Arm
- 8 Left Facing Cushion
- (9) Right Facing Cushion
- (10) Left Facing Seat
- (11) Right Facing Seat
- (12) Left Facing Border
- (13) Right Facing Border
- (14) Left Facing Arm Panel
- (15) Right Facing Arm Panel









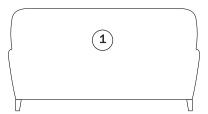
Order Form

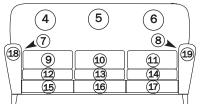
PARTS TERMINOLOGY (EXAMPLE)	IMAGES TO BE PAINTED (EXAMPLE)	IMAGE NUMBER (EXAMPLE)
① Outside Back	Parisian Stroll	PS-1
PARTS TERMINOLOGY	IMAGES TO BE PAINTED	IMAGE NUMBER
1 Outside Back		
2 Right Facing Outside Arm		
3 Left Facing Outside Arm		
4 Left Facing Inside Back		
5 Right Facing Inside Back		
6 Left Facing Inside Arm		
7 Right Facing Inside Arm		
8 Left Facing Cushion		
Right Facing Cushion		
10 Left Facing Seat		
11) Right Facing Seat		
12 Left Facing Border		
(13) Right Facing Border		
(14) Left Facing Arm Panel		
15) Right Facing Arm Panel		

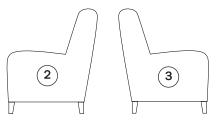
HANCOCK & MOORE

HAND PAINTED LEATHER ORDER FORM - SOFA

Please print this form and fax to: 828-495-3021 Or email to: service@hancockandmoore.com







- (1) Outside Back
- 2) Right Facing Outside Arm
- (3) Left Facing Outside Arm
- 4 Left Facing Inside Back
- (5) Center Facing Inside Back
- 6 Right Facing Inside Back
- 7) Left Facing Inside Arm

- (8) Right Facing Inside Arm
- (9) Left Facing Cushion
- (10) Center Facing Seat
- (11) Right Facing Cushion
- (12) Left Facing Seat
- (13) Center Facing Seat
- (14) Right Facing Seat

- (15) Left Facing Border
- (16) Center Facing Border
- (17) Right Facing Border
- (18) Left Facing Arm Panel
- 19) Right Facing Arm Panel

Order Form

PARTS TERMINOLOGY (EXAMPLE)	IMAGES TO BE PAINTED (EXAMPLE)	IMAGE NUMBER (EXAMPLE)
① Outside Back	Parisian Stroll	PS-1
PARTS TERMINOLOGY	IMAGES TO BE PAINTED	IMAGE NUMBER
Outside Back		
2 Right Facing Outside Arm		
3 Left Facing Outside Arm		
4 Left Facing Inside Back		
5 Center Facing Inside Back		
Right Facing Inside Back		
7 Left Facing Inside Arm		
8 Right Facing Inside Arm		
Left Facing Cushion		
10 Center Facing Cushion		
11) Right Facing Cushion		
12 Left Facing Seat		
13) Center Facing Seat		
14) Right Facing Seat		
15) Left Facing Border		
16 Center Facing Border		
17) Right Facing Border		
18 Left Facing Arm Panel		
19 Right Facing Arm Panel		